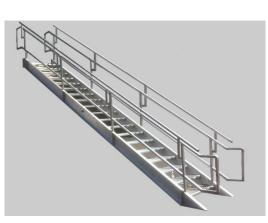




S industries

20 Technology Way West Greenwich, RI 02817






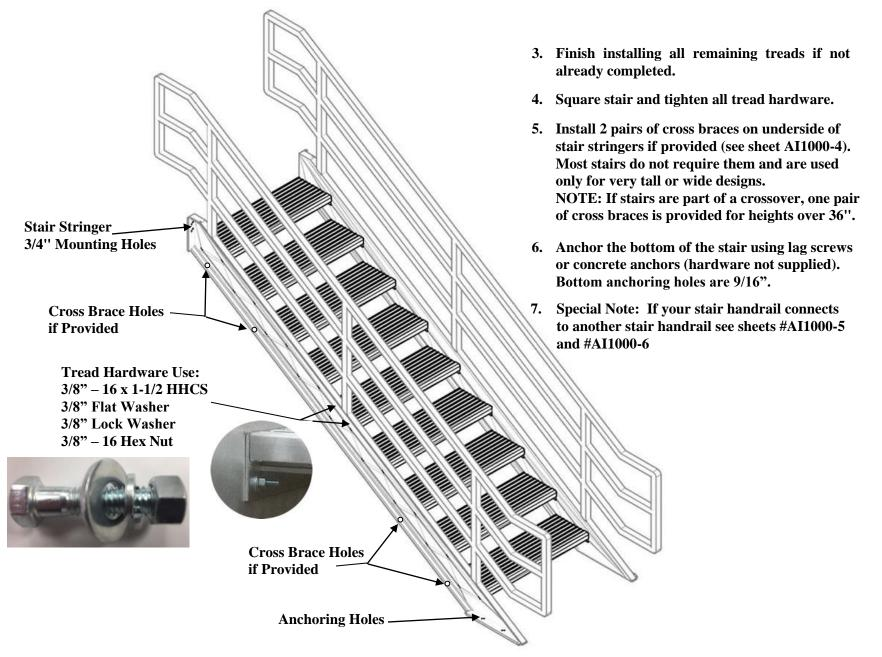


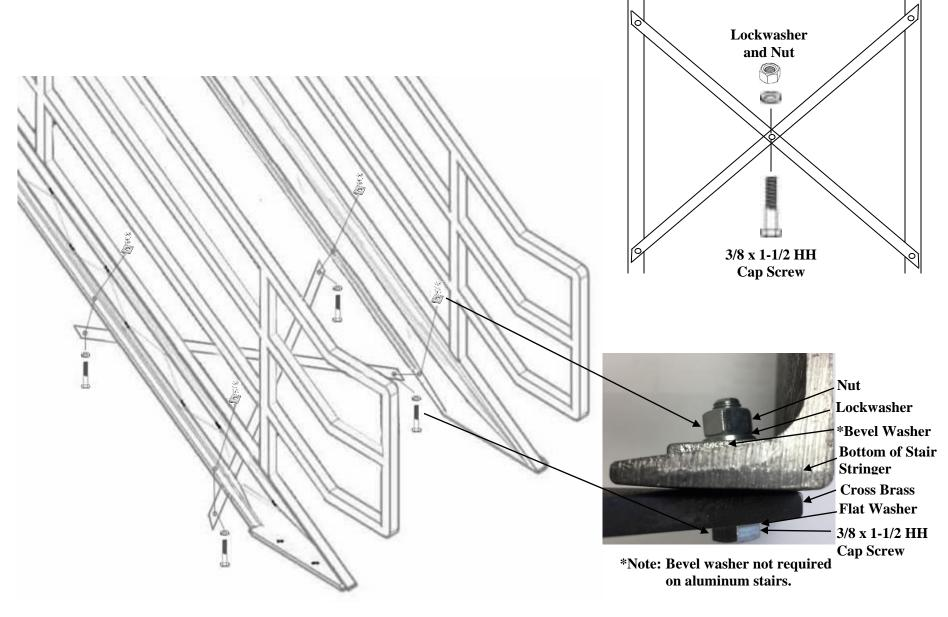
AI1000-1
















Bottom View of IBCB Dog Leg



Top View of IBCB Connected Dog Legs

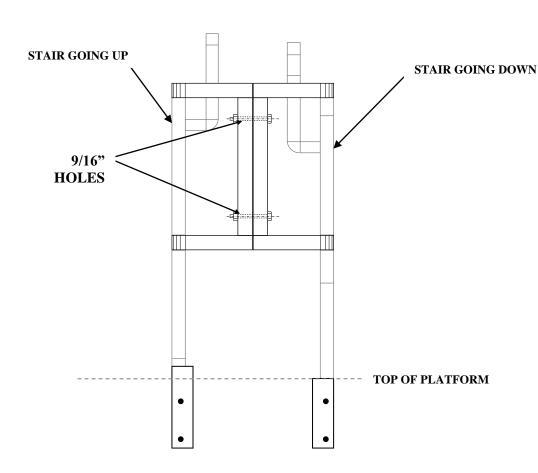
For many stair tower installations, it is sometimes necessary to connect stair handrails using a "dog leg" design. The figure on left shows the connection method used for single handrail connections such as stairs made for IBC full compliance (Inboard rail with vertical picket guard type IBCB).

Clamp and align the connecting handrail pieces so that they provide a smooth and continuous transition from one stair to the next.

Join the underside of the butting handrails using a $4" \times 1/2" \times 14$ gauge flat strap and #8 x 1 modified truss head tek screws. See Photo on the left.

Rev: 5/22/18

For stairs made for IBC industrial conformance (outboard guard type IIOS)



Clamp and align the connecting handrail pieces so they provide a smooth and continuous transition from one stair to the next.

Attach the two sections of handrail together using:

- ½" 13 x 4 ½" Hex Head Cap Screws
- ½" Loc Washer
- 1/2" 13 Hex Nut